

MCP-1030/1130/03xx Series

3" Pneumatic Damper Actuators

Description

These actuators are designed to position automatic air dampers in pneumatically controlled systems. The units may be used for gradual or two-position applications.

Models are available with either post or rightangle bracket mounting. Right-angle models are shipped with crank arms for either 1/2" or 3/8" damper shafts. Either style is available with a factory mounted positive positioner. Actuators with positive positioners include an 8 to 13 psi internal spring and a 5 psi span spring. A 10 psi spring may be ordered separately.

Features

- ♦ Allows gradual or two-position operation
- Variety of spring ranges, mounting brackets, and linkages provide flexibility
- ♦ Post or right-angle mounting options

Models

MCP-1 <u>X</u> 30 <u>Y ZZZ</u>

"X" Mounting Bracket

0: Right-angle mount

1: Post mount

"Y" Spring Ranges and Retracted/Extended Torque

(Based on 0 and 20 psi applied, at 90°)

1: Non-metal, positive positioner (CMC-1001)

2: 3 to 12 psi; 31/84 in-lb. (12 to 83 kPa; 4/9 N•m)

3: 5 to 10 psi; 52/105 in-lb. (34 to 69 kPa; 6/12 N • m)

5: 8 to 13 psi; 84/74 in-lb. (55 to 90 kPa; 9/8 N•m)

6: 10 to 15 psi; 105/52 in-lb. (69 to 103 kPa; 12/6 N•m)

8: 4 to 8 psi; 42/126 in-lb. (28 to 55 kPa; 5/14 N•m)

"ZZZ" Bracket/Linkage

520: MCP-1130 with clevis

108: MCP-1030 with ball joint

111: MCP-1030 with 1/2" crank arm

112: MCP-1030 with 3/8" crank arm

(Clevis and Post Mount Shown)





(Crank Arm and Right Angle Mount Shown)

Specifications

Material

Glass-filled nylon Body

(Nylatron GS63-13)

Diaphragm Neoprene

Piston Glass-filled nylon

(Nylatron GS63-13)

Shaft CRS with nickel plating

Bearings Nylatron GS63-13 glass-filled

nylon (but Delrin in the MCP-

0435)

3.5 lb. (1.58 kg) Weight

Effective Area 7 square inches (45 sq. cm)

Stroke 3 inches (76 mm)

Control Signal Connection

3/16" (5 mm) fitting for 1/4" (6 mm) O.D. polyethylene tubing

Control Signal Pressure Input

0–20 psi (138 kPa) operating 30 psi (207 kPa) maximum (see note under Temperature

Limits)

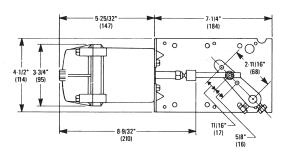
Temperature Limits

Operating -20 to 180° F (-29 to 82° C) -40 to 180° F (-40 to 82° C) Shipping

NOTE: If application requires operation near maximum temperature AND maximum pressure, install a tubing restraint at the

actuator connection.

Details





tors, used with VTD-0905

and 4" actuators

Offset bracket, used with VTD-

0904 for post-mounting of all 3"

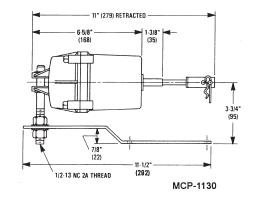
VTD-0905

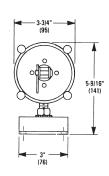
- 3" (76)

All dimensions are in inches (mm)

A CAUTION

Pneumatic devices must be supplied with clean, dry control air. Any other medium (e.g., oil or moisture contamination) will cause the device to fail.





Accessories/Replacement Parts

Accessories/	Replacement raits		
CMC-1001	Non-metallic positive positioner	VTD-1100	1/4" clevis pin, post mount
MCP-0302	3-12 psi act. for MCP-1030 series	VTD-1205	Hairpin cotter, post mount
MCP-0303	5–10 psi act. for MCP-1030 series	VTD-1414	3-hole crank arm, 3/8" shafts
MCP-0305	8–13 psi act. for MCP-1030 series	VTD-1415	3-hole crank arm, 1/2" shafts
MCP-0306	10-15 psi act. for MCP-1030 series	VTD-1500	Positioner feedback arm
MCP-0308	4–8 psi act. for MCP-1030 series	VTD-1634	Push rod, 5/16" X 3-1/4"
MCP-0335	8–13 psi Phoenix actuator	VTD-1920	1/2-13 hex nut used on VTD-0904
MCP-0352	3-12 psi act. for MCP-1130 series		post
MCP-0353	5–10 psi act. for MCP-1130 series	VTD-2101	1/2" ID lock washer used on
MCP-0355	8–13 psi act. for MCP-1130 series	AUTO 2250	VTD-0904 post
MCP-0356	10–15 psi act. for MCP-1130 series	VTD-2250	5# feedback spring; CMC-1001
MCP-0358	4–8 psi act. for MCP-1130 series	VTD-2254	5# feedback spring; CMC-1002
VTD-0803	Ball joint, 1/4-20 male x 5/16-24"	VTD-2260	10# feedback spring; CMC-1001
	female for end of actuator shafts	VTD-2264	10# feedback spring; CMC-1002
VTD-0804	Ball joint, 1/4-20 male x 1/4-20" female for use with VTD-1400 series crank arms	VTD-9423	Replacement actuator diaphragm
VTD-0902	Right-angle bracket for right-angle mounted 3" and 4" actuators		
VTD-0904	Rear post used on rear swivel mounting of all 3" and 4" actua-	KMC Controls, Inc.	
			19476 Industrial Drive

New Paris, IN 46553 574.831.5250

www.kmccontrols.com; info@kmccontrols.com

© 2013 KMC Controls, Inc. 009-035-01E